HOW TO READ AN ILLUSTRATED PARTS LIST

Your IPL (Illustrated Parts List) will have a title page with the following details



FREESTANDING WOOD FIRES

	F2000 - NEW ZEALAND ←									
Item No.	MARKET	FUEL TYPE	FINISH	YEAR ◀	FAN					
987960 🔻		4	Charcoal - Charcoal VHT Paint	AUG-2009						
987964	NZ	SOFTWOOD	Charcoal - Titaniwa VHT Paint	SEP-2009	No					
987965			Matt Black - Charcoal Enamel	OCT-2009						

-Name of the fire

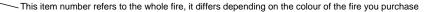
—The year the fire was manufactered

The different colours available

There is a part number issued for each different colour

*See note below

Fuel Type is the kind of wood that can be burned in this fire



Each different colour is given its own suffix, please see the table below This is to be used when purchasing parts

*Parts such as panel will need to be ordered based on the colour of your fire

For example if you need a side panel for your Matt Black Enamel fire you would order the part number with E01 at the end

Eg: Top Panel part number for a Matt black fire is 994201 E01

SURFACE FINISH CODES FOR PANELS								
VITREOUS ENAMEL	VHT PAINT(Very High Temp)	POWDER COAT						
E01 MATT BLACK	V02 METALLIC BLACK	P02 MATT BLACK						
E02 GLOSS BLACK	V03 CHARCOAL	P03 CHARCOAL						
E03 CHARCOAL	V04 TITANIUM	P05 SATIN BLACK						
	V05 CHARCOAL (DAM MET BL)	P09 METTALIC BLACK						
	V06 METALLIC BLACK ZINC							

This colour key is on the back of each IPL



IPL No.: 999102

Date: 31-JAN-2012

Issue: A

Page: 1 of 10

Diagram for the fire panels, door and pedestal

Each part is given its own number on a diagram, once you indentify what part you require refer to the parts list

PANELS, DOOR AND PEDESTAL

F2000 NZ

Once you have determined which part you need from the diagram, refer to the parts list For example if you needed a right hand side panel for a Matt Black enamel fire

See below, a side panel in the diagram is number 4

On the parts list this is part ID 994203 you will now need to determine which colour model this refers to, as per the key on the back page. Matt Black is E01 So the part number you need to order is 994203 E01

Mesons

NZ

(1) (1) (2)						713.13	Heating	F2
	Γ				PANE	LS, DOOF	R AND PEDESTAL	
					Models			I
	This Model number also	Item	Part ID	987960	987964	987965	Descriptions	Qty
	refers to the part number	1	994250	V05	V05	P02	PED ASSY- CURVED F2000	1
	for the whole fire	2	994201	V05	V05	E01	TOP PANEL ASSY F2000	1
		3	994202	V05	V05	E01	PANEL - SIDE, LH F2000	1
70	- [4	994203	V05	V05	E01	PANEL - SIDE, RH F2000	1
	/ [5	994206	V05	V04	V05	TRIM- DOOR, ASSY. F2000	1
		6	994211	V05	V05	P01	PANEL-REAR F2000 BLU/BLK P/E	1
(14)		7	994204	-	-	-N/A-	SEE DOOR ASSEMBLY PAGE	1
	Side Panel is number 4	7a	994212	-N/A-	-N/A-	-	SEE DOOR ASSEMBLY PAGE	1
5		8	994213	-	-	-	F2000 HEATSHIELD - BOTTOM	1
18)		9	994214	-	-	-	HEAT SHIELD, SIDE & REAR ASSY	1
		10	994225	V05	V05	V05	DEFLECTOR PANEL - F2000	1
		11	994706	V05	V05	P02	PANEL-PED-REAR F2000	1
16		12	994719	V05	V05	P02	F2000 F00T ASSEMBLY	1
(3)		13	521060	-	-	-	SEREW; M6X35 HEX ZP	4
(B)		14	521605	-	-	-	SCREW; S/T 10GX1/2" PAN POZI ZP	2
8	L	15	521635	-	-	-	SCREW; S/T 10GX3/8" HEX FLANGE BLK	12
		16	521637	-	-	-	SCREW; S/T 12GX25 TIMBERTITE	4
		17	522117	-	-	-	NUT; HEX STD M6 ZP	4
		18	522402	-	-	-	NUT; SPIRE SNU0537	4
	L	19	522605	-	-	-	NUT; RIVNUT STD/FLANGE M6	2
1) (2) (2)	L	20	522606	-	-	-	NUT; RIVNUT STD/FLANGE M8 9858-5821	4
	L	21	523031	-	-	-	WASHER; FLAT M6 ZP	4
	L	22	526001	-	-	-	CLIP; STARLOCK 4 DIA SLP04	2
	L	23	587835	-	-	-	BADGE MASPORT HEATING	1

Please note to determine the left or right hand side of the fire, this is taken from when you are standing in front of the fire facing the door.

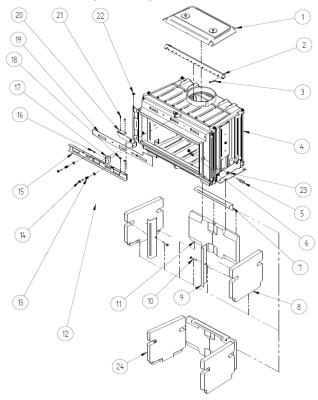
Diagram of the internal parts of the fire, Airslide, baffle, bricks and firebox

The next diagram will be of the internal parts of your fire, as with your previous diagram, determine which part you require then refer to the number on the parts list to get the part ID for you to order

Masport

F2000 NZ

AIRSLIDE, BAFFLE, BRICKS AND FIREBOX



Where there is no suffix option, means there is no colour selection as the part does not have to match the colour of your fire

Masport

F2000 NZ

1	AIRSLIDE, BAFFLE, BRICKS AND FIREBOX										
ı	ITEM	Part ID		Mod	dels		Descriptions	Qtv			
	HEM	Partiu	987961	987963	987966	987967	иезсгіртіонз	шту			
	1	994239	V02	V02	V02	V02	BAFFLE ASS COMPL F2	1			
	2	994254	-	-	-	-	TUBE-SEC AIR, 27X4.0 F2000 NZ	1			
	3	525105	→ -	-	-	-	PIN; COTTER 4.0X40 S304	1			
1	4	994234	-	-	-	-	F/B ASSY F2000 NZ	1			
	5	594520	-	-	-	-	PIN-DOOR LATCH COLRADO/TOR BZP	1			
	6	522118	-	-	-	-	NUT; HEX STD M8 ZP	1			
	7	994258	-	-	-	-	CHANNEL-BRICK RETAINER F2000	1			
	8	587808	-	-	-	-	BRICK-F/B, SIDE, F2000 25X250X260	2			
ı	9	987549	V02	V02	V02	V02	BRKT-RETAINR,BOARD LE2 BLK VHT	2			
ı	10	521060	-	-	-	-	SCREW; M6X35 HEX ZP	2			
ı	11	587807	-	-	-	-	BRICK-F/B, F2000, F3000 25X185X213	2			
ı	12	523007	-	-	-	-	WASHER; FLAT 1/4"X5/8"X0.049" ZP	2			
	13	585223	-	-	-	-	SPRING-COMPRESSION AIR INLET	2			
ı	14	521633	-	-	-	-	SCREW; S/T M6X25 HEX FLANGE TAPTITE	2			
ı	15	994251	-	-	-	-	SLIDE AIR INLET 20X50 3 RECT F2000NZ	2			
ı	16	521642	-	-	-	-	SCREW; S/T 8GX1/2" CSK POZI ZP	1			
ı	17	986162	-	-	-	-	KNOB-AIR CONTROL, PRINT W/F	1			
ı	18	523000	-	-	-	-	WASHER; FLAT 3/16"X1/2"X18G ZP	2			
ı	19	994252	-	-	-	-	PLATE BACK METER F2000 NZ	1			
	20	994775	-	-	-	-	EXTENSION AIRSLIDE F2000/F7000	1			
I	21	524008	-	-	-	-	RIVET; 73 MS 4-2	2			
	22	523019	-	-	-	-	WASHER; FLAT 5/16"X5/8"X16G ZP	1			
	23	523021	-	-	-	-	WASHER; FLAT M10X19X1.6 ZP	1			
I	24.	787844	-	-	-	-	BRICK KIT F2000	1			

*Optional Sale Kit

The rest of your document will have the same format with a diagram followed by the parts list

Diagram of the internal firebox

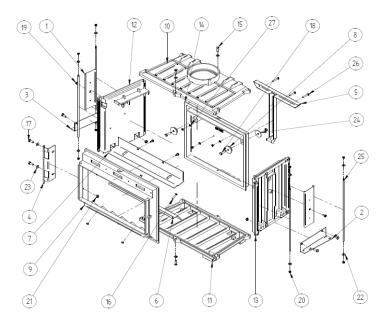
Your next diagram will be of the internal fire box.

As with the others just match the number from the part you are looking for then refer to the parts list for the part ID to order.



F2000 NZ

FIREBOX DETIALS





F2000 NZ

	FIRE BOX : 994234							
Item	Part ID	987960	Models 987964	987965	Title			
1	986146	-	-	-	COVER - SECONDARY AIR	2		
2	994215	-	_	_	BRACKET – MOUNTING RH F2000	1		
3	994216	-	-	-	BRACKET – MOUNTING LH	1		
4	994223	-	-	-	HINGE ASSY - F2000	1		
5	994243	-	-	-	SECONDARY AIR TUBE ASSY - F2000	1		
6	994246	-	-	-	PLATE - BASE AIR F2000	1		
7	994700	-	-	-	DEFLECTOR ASSY- PRIMARY AIR F2000	1		
8	684089	-	-	-	PLUG, 34DIAPITTS/FATSO/WFIRE	2		
9	686101	-	-	-	F/B FRONT LE2000	1		
10	687502	-	-	-	F/B TOP LE 2000	1		
11	687504	-	-	-	F/B BOTTOM, LE2000	1		
12	687595	-	-	-	F/B SIDE LH LE2000	1		
13	687596	-	-	-	F/B SIDE RH LE2000	1		
14	687805	-	-	-	F/B BAEK F2000	1		
15	521058	-	-	-	SCREW; M6X25 HEX ZP	4		
16	521059	-	-	-	SCREW; M6X30 HEX ZP	2		
17	521066	-	-	-	SCREW; M8X20 HEX ZP	6		
18	521068	-	-	-	SCREW; M8X30 HEX ZP	2		
19	521601	-	-	-	SCREW; S/T 1/4"X1/2" HEX FLANGE ZP	4		
20	522117	-	-	-	NUT; HEX STO M6 ZP	13		
21	522118	-	-	-	NUT; HEX STO M8 ZP	8		
22	523007	-	-	-	WASHER; FLAT 1/4"X5/8"X0.049" ZP	12		
23	523034	-	-	-	WASHER; FLAT M8X19X1.6 ZP	2		
24	523035	-	-	-	WASHER; FLAT M8X22X3 HVY ZP	2		
25	984598	-	-	-	ROD; TIE M6X 420	4		
26	521060	-	-	-	SCREW; M6X35 HEX ZP	3		
27	523031	-	-	-	WASHER; FLAT M6 ZP	3		

Diagram for Door assembly

Your next diagram will be of the internal fire box.

As with the others just match the number from the part you are looking for then refer to the parts list for the part ID to order.

Magord

F2000 NZ



F2000 NZ

	DOOR ASSEMBLY								
Item	Part ID		Models		Title	Qty			
ITEIII	987960 987964 987965	Title	uly						
1	986546	-	-	-	RETAINER - GLASS, LE PROV	1			
2	994220	V05	V05	E01	PANEL-DOOR ASSY F2000	1			
3	521619	1	-	-	SCREW; S/T 8GX1/2" PAN POZI ZP	2			
4	521628	-	-	-	SCREW; S/T 8GX5/8" CSK POZI ZP	2			
5	522401	1	-	-	NUT; SPIRE SNJ 0116/17/4/6	2			
6	523021	-	-	-	WASHER; FLAT M10X19X1.6 ZP	1			
7	525001	1	-	-	PIN; TENSION 4X16 BLK	1			
8	584591	-	-	-	GLASS-W/FIRE LE 2000 5X458X213 N-ZERO	1			
9/	586161	-	-	-	HANDLE-DOOR WOODFIRE	1			
10	986605	-	-	-	HANDLE-ASSY,W/FIRE	1			
/11	994528	-	-	-	LATCH-DOOR ASSY 10MM BLK ZINC	1			
12	C15MMDR	-	-	-	DOOR ROPE	1			
13	E20MMLT	-	-	-	TAPE ,FLT 3 X 20 LDR AD BLK X 50m ROLL	1			
14.7	784591	-	-	-	DOOR GLASS KIT	1			
15.	786161	-	-	-	DOOR HANDLE KIT	1			

*Optional Sale Kit

OPTIONAL SALES KIT

In this instance you can order the parts as a kit or the individual components on there own.

You can order the separate components individually

Item Number 13, part number: C20mmlt Or Item Number 8 part number : 584591

Or you can order the kit which is the number 8 and 13 assembled

This will have a new part number so you would refer to item 14, part number 784591

Back page

The below lists are on the back of every IPL



F2000 NZ

	NOT ILLUSTRATED									
Item	Part ID		Models		Descriptions	Qtv				
Helli	FUI I ID	994964	994969	987965	descriptions	uly				
1	587853	-	-		INSTRUCTION - BRICK LAYOUT	1				
2	593286	-	-		OWNER MANUAL WOODFIRES 2010	1				
3	593287	-	-		INSTALL MANUAL WOODFIRES 2010	1				
4	594259	-	-		F2000 INSTALLATION DATA SHEET	1				

	SURFACE FINISH CODES FOR PANELS								
VIT	REOUS ENAMEL		TPAINT(Very High Temp)		POWDER COAT				
E01	MATT BLACK	V 02	METALLIC BLACK	P02	MATT BLACK				
E02	GLOSS BLACK	V 03	CHARCOAL	P03	CHARCOAL				
E03	CHARCOAL		TITANIUM		SATIN BLACK				
		V 05	CHARCOAL (DAM MET BLK)	P09	METTALIC BLACK				
		V 06	METALLIC BLACK ZINC						

This list gives you the part numbers of the products not drawn in your IPL as essentially they are sheets of paper or parts that are self explanatory.

This list is a description of the enamel, paint or powder coat finishes, this is used to ensure your replacement part is the correct colour for your fire the code is to follow the part number of the product you are ordering

Eg: Top Panel part number for a Matt black fire, the part number you will need to order is 994201 E01